

# COVAL

vacuum managers

# CVGL



ADVANCED VACUUM SOLUTIONS



### General Information

With the CVGL series. COVAL introduces a universal solution to the vacuum gripper that is flexible, simple, and economical,

Handling parts of various sizes, shapes, and weights is no longer a complex, costly, and time-consuming task.

With a single CVGL module easily integrated into the process, the user can simply and safely perform random gripping of assorted

#### **Advantages**

The CVGL series is composed of standard subassemblies which allow COVAL to offer a tailor-made solution meeting the specific application requirements of integrators and end users:

- Compact
- Lightweight
- Integrated functions
- Communicating
- Modularity
- Performance
- Ease of use
- Universal mounting

#### **A Complete System**

Simply configure your CVGL vacuum gripper:

- 1 light and robust aluminum profile
- 1 universal mounting system
- 3 standard lengths (424, 624, 824mm)
- 3 suction levels
- 3 gripping interface technologies
- 3 standard hole/cup patterns
- 3 flow control technologies
- 2 control versions (vacuum and blow-off)
- 2 solutions for vacuum display
- + The Vacuum Manager experience of COVAL

#### **= YOUR CVGL SOLUTION**



Industry-specific applications
































#### **Applications**

The CVGL series vacuum grippers offer a single solution for the handling of products in multiple industrial sectors:

- **Packaging**
- **Plastics**
- Metal
- Glass

- Concrete/stone
- Composites
- Wood

The adaptability and the flexibility of COVAL CVGL Series vacuum grippers responds to numerous robotic applications.











## **CVGL**

## **Compact and Light Vacuum Grippers**

## General Information



#### **Modular Grippers**



Ultra-light Reduced payload weight



External or integrated vacuum generation



3 standard lengths 424, 624, and 824 mm



3 flow control technologies

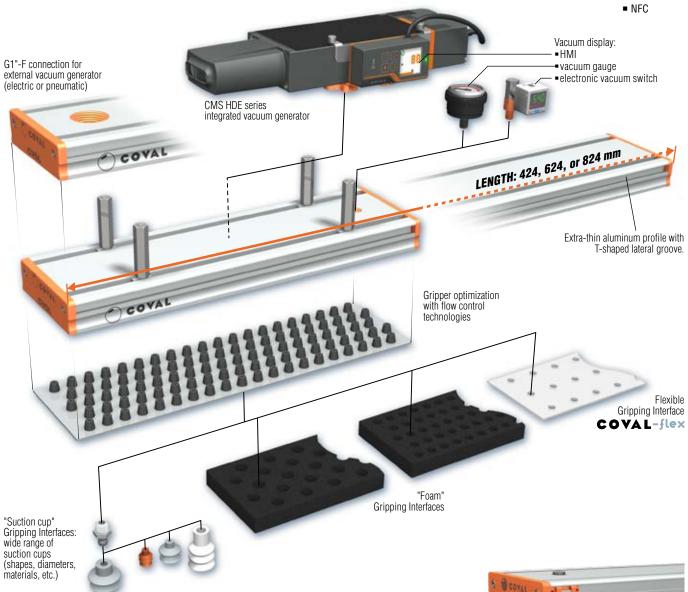


Configurable gripping interface depending on the products to be handled



Communication and Control

- Digital inputs/ outputs (SIO)/IO-Link
  - HMI



**Gripper interface quick change system, ref: CVGL \_\_\_\_C**To simplify maintenance and increase the flexibility of the CVGL series vacuum grippers, COVAL has developed an ultra-compact and easy-to-use solution for replacing the gripper interface. Very straightforward, the spring-loaded clips allow you to replace a worn or damaged gripper interface in a matter of seconds, or to install another type of interface (foam / suction cups / COVAL-flex).

Number of clips according to the length of the gripper:

- CVGL424: 6 clips.CVGL624: 8 clips.
- CVGL824: 10 clips.









## General Information





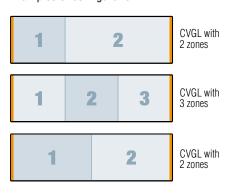
#### **Multi-zone**

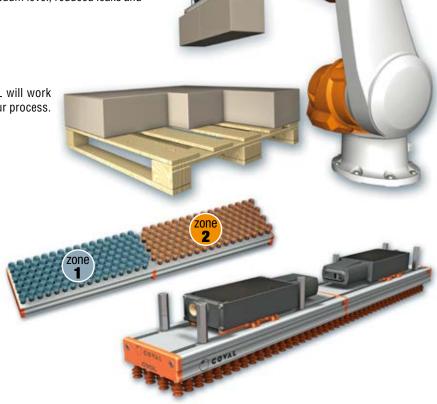
CVGL vacuum grippers can create independent gripping zones, guaranteeing optimization of vacuum management (increased vacuum level, reduced leaks and energy consumption).

- → Staggered grip/release points.
- → Management of formats to be handled.
- → Pallet Layer Optimization.
- → Simple or multiple grip/release points.

As each multi-zone application is different, COVAL will work with you to determine the best configuration for your process.

#### Examples of configuration:







#### **Ultra-light and compact design**

The main design objective of the CVGL vacuum gripper is to minimize space and weight, while maintaining a highly modular configuration, to meet the needs of robotic applications.

Thanks to COVAL's aluminum profile, the CVGL vacuum grippers fully meet this objective. The ultra-thin profile allows for easy integration on robots.

The CVGL profile integrates the vacuum connections on the upper part, which provides greater compactness, as well as a T-slot on the side for mounting additional accessories such as sensors.

The technologies and materials used in the design of the CVGL vacuum gripper considerably reduce the on-board weight. This makes the CVGL the benchmark in its field, allowing smaller robots to be used, increasing accelerations and thus optimizing the installation in order to achieve savings.

#### Mass (in kg) depending on options

GRIPPING INTERFACE	Length (mm)	Vacuum gripper without vacuum generator ( <b>G0</b> )	Vacuum gripper with 1 CMSHDE50_ vacuum generator (D1) without control   with control		Vacuum gripper with 1 CMSHDE100_ vacuum generator (D2) without control with control		Vacuum gripper with 2 CMSHDE100_ vacuum generators (D3) without control	
Foam Interface	424	1.8	2.4	2.7	2.4	2.7	_	
Mini F2S / Maxi F2B type	624	2.6	_	-	3.2	3.5	-	
with flow control nozzles (H version)	824	3.4	_	_	4.0	4.3	4.6	
Foam Interface	424	2.0	2.6	2.9	2.6	2.9	_	
Mini F2S / Maxi F2B type	624	2.8	_	_	3.4	3.7	_	
with airtight or check valves (E and V versions)	824	3.7	_	_	4.3	4.6	4.9	
Suction cup Interface	424	2.2	2.8	3.1	2.8	3.1	_	
Mini, Medium, or Maxi type	624	3.2	-	-	3.8	4.1	_	
with flow control nozzles (H version)	824	4.1	_	_	4.7	5.1	5.3	

Average values shown





## Integrated Technologies



#### **Choice of Gripping Interface**

With **CVGL**, COVAL gives you a choice of 3 complementary gripping interface technologies: vacuum grippers with foam, suction cup grippers, and grippers with a COVAL-flex interface.

In order to optimize the performance of the **CVGL** series for different applications, the vacuum grippers are available in different gripping patterns, hole diameters, and cup sizes  $\rightarrow$  A broad range which meets all application requirements.

#### "FOAM" Interface

- Handling of rigid products.
- Gripping textured or uneven surfaces.
- Flow control nozzles, airtight valves, or check valves.
- 2 standard hole diameters (Ø 12, 16mm).
- 2 standard hole patterns.
- 3 standard lengths (424, 624, and 824mm) or custom length.

#### "SUCTION CUP" Interface

- Handling of flexible products.
- Wide range of cup options.
- Flow control nozzles in multiple diameters.
- 4 types of standard suction cups (Ø 14, Ø 25, Ø 30 and Ø 33 mm).
- 3 standard cup patterns.
- 3 standard lengths (424, 624, and 824mm) or custom length.

#### "COVAL-flex" Interface

- Handling of aluminum cans, canned food, glass containers, etc.
- Flexible interface, extremely tear-resistant.
- Hole pattern dependent upon application requirements, completely customizable.









#### **Standard Hole/Cup Patterns**

In order to optimize the performance of the CVGL series for different applications, the vacuum grippers are available in different gripping patterns, hole diameters, and cup sizes.

#### "MINI" type

- Reduced hole spacing, allowing small, flexible pieces to be gripped.
- The multitude of gripping points guarantees a strong grip, even with random positioning of products.
- Dimensions, refer to page 18.

#### "MEDIUM" type

- An intermediate distribution of gripping points between the "mini" and "maxi" type.
- Ideal for handling dense loads with reduced gripping surface.
- Dimensions, refer to page 18.

#### "MAXI" type

- Large gripping point surfaces, allowing heavy loads to be gripped.
- Ideal for gripping parts with rigid gripping surfaces.
- Dimensions, refer to page 18.











#### **Vacuum Gripping Force**

\* Indicative force for a vacuum gripper 100% covered by the load, without safety factor, on a rigid and airtight surface.

Part number	Total length of the vacuum gripper (mm)	Force at 80% vacuum (lbf)*	Force at 45% vacuum (lbf)*	
CVGL 424	424	232.6	134.9	
CVGL 624	624	348.4	202.3	
CVGL 824	824	465.3	269.8	



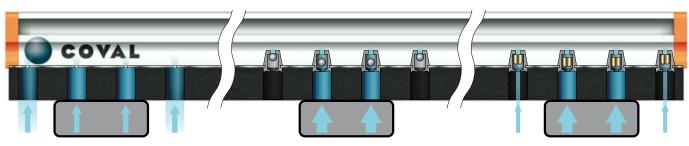
## Integrated Technologies



#### **Flow Control Technologies**

COVAL offers 3 flow control technologies to optimize your vacuum gripper and perfectly respond to the constraints of your application.

The COVAL vacuum management team will assist you in the selection and configuration of your CVGL vacuum gripper.



#### Flow control nozzles

- Limits the leakage rate of uncovered zones.
- Economic solution.
- Customizable calibration.
- Horizontal and vertical handling.

#### Airtight valves (COVAL patent)

- Isolates uncovered zones.
- Provides energy savings.
- Meets specific needs.
- Instant gripping.
- Quick release to blow-off.
- Horizontal handling.

#### Check valves (COVAL patent)

- Limits the leakage rate of uncovered zones.
- Instant gripping.
- High versatility of applications.
- Quick release to blow-off.
- Horizontal handling.

#### **Vacuum Generation**

#### **Integrated vacuum generator, CMS HDE Series**

Integration of a multi-stage vacuum generator on the CVGL gripper provides a comprehensive and compact gripping solution, as well as easy integration in your process.

Options: integration of a vacuum and/or blow-off solenoid control valve with M12 connector and a vacuum level display (electronic vacuum switch display or vacuum gauge), or HMI with LCD display.

#### Advantages:

- A comprehensive solution.
- 3 standard sizes.
- Option: vacuum and blow-off control valve
- Option: visual display of vacuum level.
- Option: IO-Link communication interface.



#### **External vacuum generator**

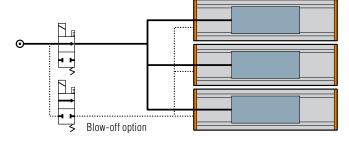
The CVGL vacuum grippers may also be used with an independent vacuum generator. Depending on the application, an external generator may be necessary (a blower, an electric vacuum pump or a pneumatic generator, CMS HD Series). The CVGL series vacuum gripper G0 version is equipped with a G1"-F flange allowing the vacuum source to be easily connected.

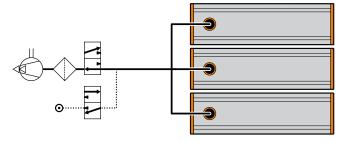
Option: integration of a vacuum level display (electronic vacuum switch display or vacuum gauge).

#### Advantages:

- Reduced weight.
- Adaptation to user environment.
- Option: visual display of vacuum level.







## Technical data of the CMS HDE series integrated vacuum generators

Integrated vacuum generator	Model	Consump- tion (SCFM)	Flow rate (SCFM)	Max. vacuum (%)	Sound level (dBA)
CVGL <b>D1</b>	CMSHDE50	7.77	24.72	80	59
CVGL <b>D2</b>	CMSHDE_100	14.83	38.85	80	62
CVGL <b>D3</b>	2xCMSHDE100	29.66	77.69	80	65

#### Generator configurations by vacuum gripper length

Vacuum generator	CVGL 424_	CVGL 624_	CVGL 824_
GO			
CMSHDE50 (D1 Version)		_	_
CMSHDE100 (D2 Version)			
2xCMSHDE100 (D3 Version)	_	_	





## Integrated Multi-stage Vacuum Pumps



The CVGL vacuum grippers have a wide range of configurations with the CMS HDE Series multi-stage vacuum pumps, allowing for a specialized solution for each application.

#### CVGL D NOK

CMSHDE\_NVOG4K multi-stage vacuum pump

· Without control.



#### CVGL D S1 / V1K

CMSHDE\_\_V0C15PG4K multi-stage vacuum pump

- With vacuum and blow-off control.
- Without vacuum switch.
- One M12 5-pin connector.
- Visual indicators of vacuum and blow-off controls.



#### CVGL\_\_D\_S2 / V2K

CMSHDE\_\_VXC15PG4KD multi-stage vacuum pump

- With vacuum and blow-off control.
- With vacuum switch, and pressure sensor.
- One M12 5-pin connector.
- One M8 4-pin connector for HMI (VI option).
- Digital inputs/outputs (SIO) / IO-Link Mode.



VI Version: Clear and efficient HMI: includes all required inputs for full operation of CMS HDE multi-stage vacuum



1.54" high-visibility color LCD display with clear multilingual messages and straightforward settings menu.

Settings keypad.



NFC)))

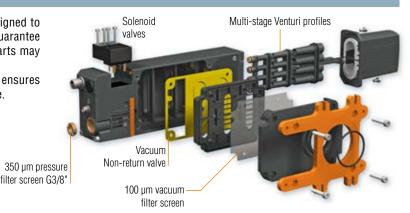
Straightforward setup and diagnostics made possible by NFC technology and COVAL Vacuum Manager mobile application.

# Onboard installation and diagnostic tools: Clog detection. Supply pressure and voltage monitoring. Digital inputs/outputs (SIO) / **OIO-Link** M12 5-pin connector.

#### **Modularity/Maintenance**

The CMS HDE multi-stage vacuum pumps have been designed to withstand the demands from all your applications and to guarantee a high level of performance. However, handling certain parts may require replacement or cleaning.

The modular design of the CMS HDE multi-stage pumps ensures easy maintenance as the functions are all easily accessible.







## Straightforward Communication



#### **Easier Integration, Use, and Diagnostics**

The **CMSHD\_\_VX** Heavy Duty multi-stage vacuum pump series includes various features that enable setup, use, and diagnostics in all situations and at all levels (operators, process, networked

factory), with the aim in mind of keeping the use and management of the pumps as straightforward as possible and thus allowing for their easy integration in your smart factory.

#### **Settings, Diagnostics, and Process Data**



#### **CONFIGURABLE SETTINGS**

- Choice of language: EN, FR, DE, IT or ES.
- "Object gripped" thresholds.
- Automatic blow-off.
- Vacuum measurement unit: kPa, %, mbar, inHg.
- Pressure measurement unit: MPa, bar, psi.
- Software updates, and more.



#### DIAGNOSTICS

- Cycle counters (vacuum and blow-off control, objects gripped, objects lost, etc.)
- Vacuum network sizing support to prevent pressure loss.
- Clogging detection function.
- Supply pressure and voltage monitoring.
- Software version.
- Product part number and serial number.



#### **PROCESS INPUT DATA**

Vacuum and blow-off control.



#### **PROCESS OUTPUT DATA**

- Instantaneous vacuum level.
- Object gripped and object lost information.
- Alarms (high/low pressure, high/low voltage).
- Instantaneous pressure.

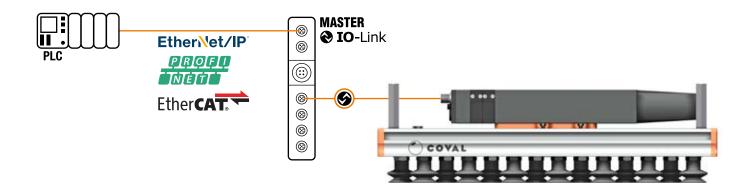


#### **IO**-Link

The IO-Link system provides efficient real-time communication between **CMSHDE\_VXC15X** multi-stage vacuum pumps and any higher-level protocol (EtherNet/IP, PROFINET, EtherCAT, etc.) required to monitor the production line. It can be used to control pumps, configure settings, and get feedback to ensure maximum productivity.

#### **Advantages:**

- Straightforward wiring, installation, and setup
- Availability of diagnostic status data
- Simpler preventive maintenance and vacuum pump replacement without manual setup, and more
- Onboard installation and diagnostic tools







## Straightforward Communication





#### **Mounted or Remote HMI**

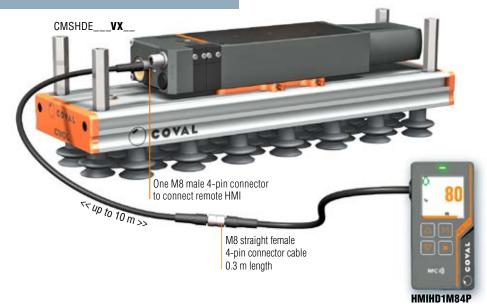
To facilitate the use and configuration of the vacuum generator, the CVGL range has an HMI that can be mounted on the generator or used remotely.

#### **Advantages:**

- Position the HMI on the vacuum generator or in an easily accessible and visible area.
- Use one HMI for multiple vacuum generators.
- Copy settings from one vacuum generator to the next.
- The vacuum generator will continue to operate with the HMI removed.

#### CVGL vacuum generators compatible with HMI:

→ CVGL\_\_**\$2** / **V2**\_\_\_ versions with M8 connector.

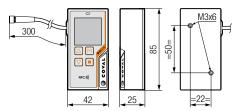


#### CVGL\_\_ \_VI version:



- Accessory: Remote HMI
- Ref: HMIHD1M84P

(see accessories for HMI page 10).



Note: all dimensions are in mm.

#### **Remote HMI Dialog Front Panel**



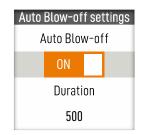
The HMI allows for a simple and efficient reading of the pump's operation.

The high-visibility display includes all required inputs for full operation:

- Main information is easy to read
- Multilingual: EN FR DE IT ES
- Simple and clear event messages
- Intuitive settings and diagnostics menus
- Configurable display orientation: 0 90 180 270°
- Lockable to prevent undesired changes



Multilingual

















## Straightforward Communication



#### NFC ))))

The NFC wireless technology integrated in remote HMI and in the COVAL Vacuum Manager application makes all setup and diagnostic functions available and modifiable on your mobile devices.

#### **Additional features:**

- Read/write settings with the power on or off.
- Copy settings from one CMS HD to another.
- Backup up to 5 setting configurations.
- COVAL support: send a report including the settings and diagnostic data to COVAL for technical support.



Available for Android and iOS

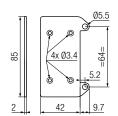
#### **Accessories for HMI**

#### Front mounting plate

+ 2 x M3x6 T0RX + 2 x M5x50 CHC

Part No.: HMIHD1FIXA

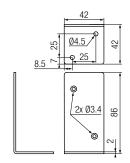




## Side mounting plate + 2 x M3x6 TORX + 2 x M5x50 CHC Part No.: HMIHD1FIXC

#### 90° angled mounting plate + 2 x M3x6 TORX Part No.: HMIHD1FIXB





#### **Connecting cable**

M8 4-pin, female / M8 4-pin, male, compatible with cable chain

- 2 m length: Part No. CDM8MF4PL2
- 5 m length: Part No. CDM8MF4PL5
- Other lengths available upon request.






## **CVGL**

## **Compact and Light Vacuum Grippers**

## Selection guide



When necessary, the CVGL series vacuum grippers with integrated vacuum generator (versions D1 and D2) can be equipped with a vacuum and/or blow-off control valve to optimize product release. This also enables cleaning of the vacuum network, flow control nozzles, check valves, or airtight valves.

A vacuum switch or analog gauge is available as an option for those requiring a visual display of the vacuum level in the system (see below).

NC



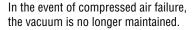


#### **Vacuum Control: 2 Solutions**

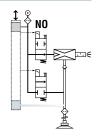
Model CVGL\_S\_: vacuum pump with NC vacuum control and NC blow-off control. In the event of power failure, vacuum is no longer generated. In the event of compressed air failure, the vacuum is no longer maintained.

- NC blow-off and vacuum control: solenoid valves
- Choice of blow-off settings (only on CVGL\_\_**\$2**\_ models):
  - controlled by external signal
  - automatic timer from 50 to 9999 ms (advantage: saves one controller output)

Model CVGL\_\_V\_: vacuum pump with NO vacuum control and NC blow-off control. In the event of power failure, vacuum is still generated: object is held in place → fail-safe.



- NO vacuum control solenoid valve
- NC blow-off control solenoid valve
- Blow-off controlled by external signal



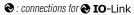
#### **Electrical Connections**

#### CVGL S1 / V1:

• One M12 5-pin male connector



- 2 24 V DC suction command (1)
- 3 0 V GND
- 4 24 V DC blow-off command

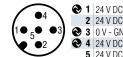


(1) 24 V DC suction command, depending on version:

- S: 24 V DC vacuum control
- V: 24 V DC vacuum off command



One M12 5-pin male connector



- 2 24 V DC suction command (1)
- 3 0 V GND
- 4 24 V DC object gripped DO1 C/Q
  - 5 24 V DC blow-off command





- 1 24 V CC 2 RS485 (DATA+)
- 3 0 V GND
- 4 RS485 (DATA-)



#### **Vacuum Level Display**

When required, CVGL series grippers can incorporate a vacuum level display with an electronic vacuum switch or vacuum gauge:

■ Option VA - electronic vacuum switch with 3-color display (PSD100CPNP): CVGL\_\_\_\_X\_\_**VA** 

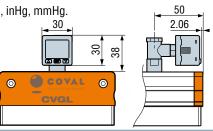
- Pressure rating range: 0 ~ -101.3 kPa.
- Pressure setting range: 10 ~ -101.3 kPa.
- Max. pressure: 300 kPa.
- Fluid: Air, non-corrosive/non-flammable gas.
- Hysteresis: adjustable.
- Response time: ≤ 2.5ms, with anti-vibration function.
- 7 segment LCD display: 2 color (red/green) main display, orange sub-display (refresh rate: 5 times/1sec.)
- Choice of pressure unit display: kPa, MPa, kgf/cm<sup>2</sup>, bar, psi, inHg, mmHg.
- Power supply voltage: 12 to 24 V DC ±10%.
- Current consumption: ≤ 40 mA (without load).
- Repeatability (switch ouptut):  $\leq \pm 0.2\%$  F.S.  $\pm 1$  digit.
- Electrical connection: M8 (4-pin).
- Protection: IP40.
- Ambient temperature range:  $0 50^{\circ}$  C (operation).
- Material (enclosure): PA 6.6 20%GF.

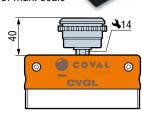




■ Option VF - vacuum gauge (VAF11140): CVGL

- Vacuum gauge with needle.
- Damping: by silicone movement (patented).
- Measuring: Bourdon tube in CuSn.
- Precision: cl. 2.5 (+/- 2.5% of max. scale value).
- Frame: black ABS



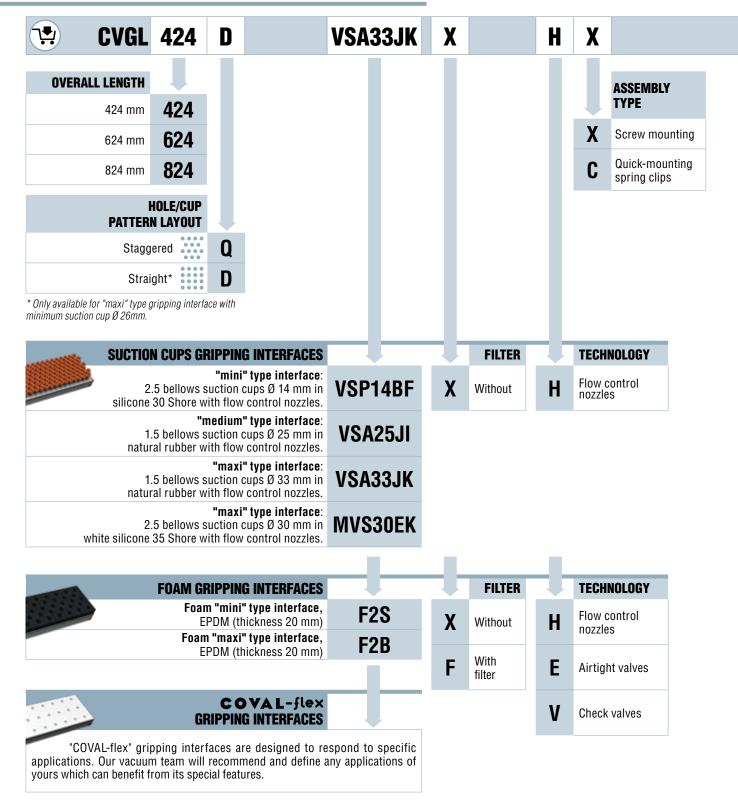






Configuring a CVGL Vacuum Gripper





#### **SPECIAL VERSIONS**

There can be instances where the standard CVGL versions will not match your application requirements. COVAL can provide you personalized solutions based on your specifications, by integrating specific function and suggesting custom lengths and suction cup types.





Configuring a CVGL Vacuum Gripper



	D1	S		1		K		V
VERSION WITHOUT ACUUM GENERATOR	1	1	GENERATOR CONTROL	1	GENERATOR CONFIGURATION	1	EXHAUST	
Without vacuum generator	GO	N	Without	0	Without	X	Without	
VERSIONS WITH ACUUM GENERATOR*	-		GENERATOR CONTROL	-	GENERATOR CONFIGURATION	-	EXHAUST	
1 x CMSHDE_50 multi- stage vacuum pump	<b>D1</b>	N	Without	0	Without	K	Through-type silencer	
Flow rate: 24.72 SCFM  1 x CMSHDE_100 multi- stage vacuum pump Flow rate: 38.85 SCFM  2 x CMSHDE_100 multi- stage vacuum pump Flow rate: 77.69 SCFM see p.6 table of possible configura.	D2 D3	<b>S</b> *	CMSHDE_S_ Vacuum pump with NC vacuum control and NC blow-off control. Choice of blow-off settings (only on CVGLS2_models):	1	CMSHDEVOC15P_ Multi-stage vacuum pump without vacuum switch and HMI • One M12 5-pin male PNP • Digital inputs/ outputs mode (SIO)			
			<ul> <li>Controlled by external signal</li> <li>Automatic timer from 50 to 9999 ms (advantage: saves one controller output).</li> </ul>	2	CMSHDEVXC15X_ Multi-stage vacuum pump with integrated vacuum switch and pressure sensor, without HMI • One M12 5-pin male configurable as PNP			
		V*	CMSHDEV_ Vacuum pump with NO vacuum control and NC blow-off control. Blow-off controlled by external signal		or NPN  One M8 4-pin male for remote HMI  Electronic vacuum switch  Digital Output DO1  "object gripped" 24			
		* Only for	D1 and D2.		V DC / NO ■ Digital input/ outputs mode (SIO) / ② IO-Link ■ Compatible with HMI (for VI option)			
						VACUU	IM LEVEL DISPLAY	
							Without	V
					Vacuum s	witch wi	th electronic display	V
					option available fo		Vacuum gauge r versions with control, n in length and longer)	V
					(compatibl	e with S2	HMI on CMS HDE 2 and V2 versions only)	1





## **Examples of Composed Part Numbers**



#### CVGL424DVSA33JKXHXD2S1KVA

CVGL vacuum gripper length 424mm, "straight" cup pattern layout, "maxi" type gripping interface, 1.5 bellows suction cups Ø33mm in natural rubber with flow control nozzles, with 1 integrated vacuum generator CMSHDE\_100, vacuum generator control and NC blowoff, vacuum level display with electronic display vacuum switch.





**CVGL424QVSP14BFXHCD1N0KVF**CVGL vacuum gripper length 424mm, "staggered" cup pattern layout, "mini" type gripping interface, 2.5 bellows suction cups Ø33mm in silicon 30 Shore with flow control nozzles, with 1 integrated vacuum generator CMSHDE\_50, without vacuum generator control and vacuum level display with mechanical gauge vacuum switch.

## **CVGL624QMVS30EKXHXGONOXVA**CVGL vacuum gripper length 624mm, "staggered" cup

pattern layout, "maxi" type gripping interface, 2.5 bellows suction cups Ø30mm in silicon 30 Shore with flow control nozzles, without vacuum generator, and vacuum level display with electronic display vacuum switch.





CVGL624QF2BFVD2S2KVI

CVGL vacuum gripper length 624mm, "staggered" hole pattern, foam "maxi" interface with quick mounting spring clips, with filter and check valves, with CMSHDE\_100\_ multi-stage vacuum pump, with through-type silencer, NC vacuum control and blow-off, with HMI display.






## **Examples of Composed Part Numbers**



**CVGL824QF2SXHCGONOXVF**CVGL vacuum gripper length 824mm, "staggered" cup pattern layout, foam "mini" type gripping interface with quick mounting spring clips, without filter, with flow control nozzles, without vacuum generator, with vacuum level display with mechanical gauge vacuum switch.





#### **MVG Series modular vacuum grippers**

For applications requiring customized dimensions, COVAL has developed a modular vacuum gripper, the MVG Series.

Thanks to their modularity, the MVG vacuum grippers offer the optimal handling solution for various sizes, shapes, and weights.

- Customized formats from 150x150mm to 1200x1000mm.
- Configurable gripping interface (foam, suction cups, or COVAL-flex).
- Multi-zone.
- Staggered grip / release points.
- Integrated or external vacuum generator.
- Adaptable to all industry sectors.







## **Dimensions and Mounting Options**



#### **GO** versions

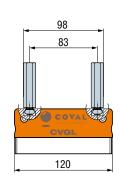
#### (with external vacuum generator).

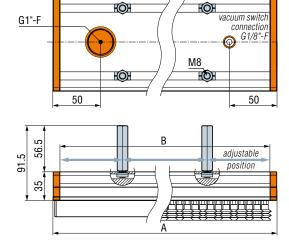
The COVAL CVGL series vacuum grippers GO version (with external vacuum generator), can be mounted on all types of automated or robotic systems, via M8 spacers, sliding in the grooves of the aluminum profile.

- CVGL 424 and 624: 4 x M8 spacers.
- CVGL 824: 6 x M8 spacers.

#### **Dimensions**

	CVGL424	CVGL624	CVGL824
Α	424	624	824
В	408	608	808





#### D1 or D2 versions, without control

#### (1 integrated vacuum generator, CMS HDE series).

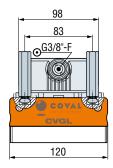
The COVAL CVGL series vacuum grippers, D1 and D2 versions, are mounted on all types of automated systems via M8 spacers pre-installed on sliding nuts.

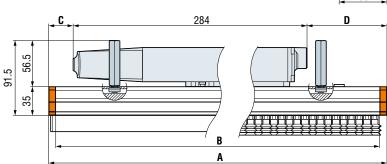
- CVGL 424 and 624: 4 x M8 spacers.
- CVGL 824: 8 x M8 spacers.

# The second secon

#### Dimensions

	CVGL424	CVGL624	CVGL824
Α	424	624	824
В	408	608	808
C	15	134	233
D	125	207	307
Ε	76	194	294
F	116	198	298







You can access 3D files of all our products in formats compatible with the main CAD software on our website

www.coval.com





## **Dimensions and Mounting Options**

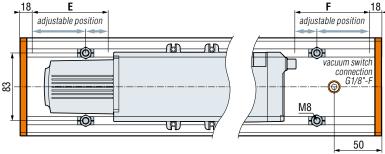


#### D1 or D2 versions, with control

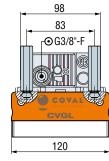
#### (1 integrated vacuum generator, CMS HDE series).

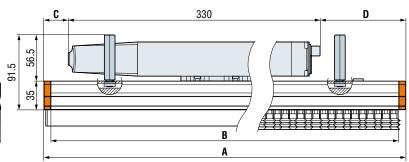
The COVAL CVGL series vacuum grippers, D1 and D2 versions, are mounted on all types of automated systems via M8 spacers pre-installed on sliding nuts.

- CVGL 424 and 624: 4 x M8 spacers.
- CVGL 824: 8 x M8 spacers.



#### Dimensions CVGL424 CVGL624 CVGL824 424 624 824 В 408 608 808 C 234 15 134 D 78 160 260 Ε 76 194 294 F 47 129 229



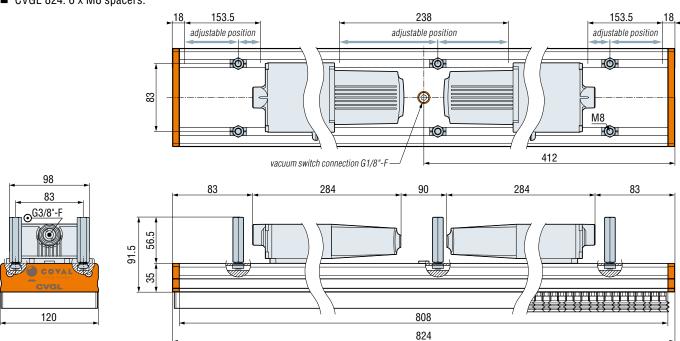


#### **D3** versions

#### (2 integrated vacuum generators, CMS HDE series).

The CVGL vacuum grippers, D3 version, utilizes adjustable M8 spacers.

■ CVGL 824: 6 x M8 spacers.



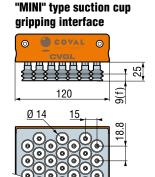




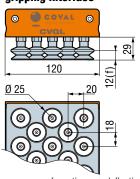
Gripping Interfaces and Characteristics



#### **CVGL Series with Suction Cup Gripping Interface**

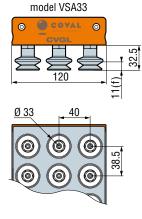


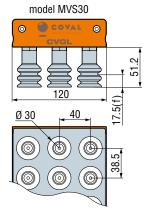
## "MEDIUM" type suction cup gripping interface



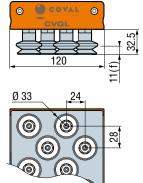
f: suction cup deflection

#### "MAXI" type suction cup gripping interface, STRAIGHT PATTERN

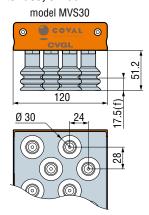




#### "MAXI" type suction cup gripping interface, STAGGERED PATTERN

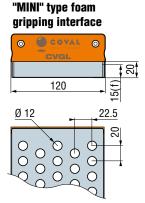


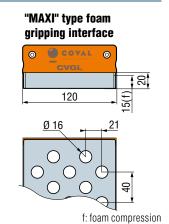
model VSA33



NUMBER OF SUCTION CUPS PER GRIPPING INTERFACE	CVGL424	CVGL624	CVGL824
"Mini" type suction cup Ø14 mm (Ø16 mm max.)	150	220	297
"Medium" type suction cup Ø25 mm (Ø18 to 25 mm)	55	83	113
"Maxi" type, STRAIGHT pattern Ø30 or Ø33 mm suction cups (Ø36 mm max.)	33	48	63
"Maxi" type, STAGGERED pattern Ø30 or Ø33 mm suction cups (Ø36 mm max.)	28	42	58

#### **CVGL Series with Foam Gripping Interface**






NUMBER OF GRIPPING Points per interface	CVGL424	CVGL624	CVGL824	
"mini" type gripping interface Ø12 mm	98	148	198	
"maxi" type gripping interface Ø16 mm	50	75	100	

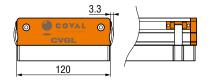
#### **CVGL Series with "COVAL-flex" Gripping Interface**





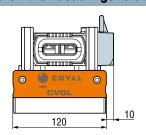
#### Option: quick installation of the interface

Option: CVGL \_\_\_\_**C**\_ quick installation of the interface via spring clips



#### **Option: HMI mounted on the vacuum generator**

Option: CVGL \_\_\_\_VI







## Technical specifications

## L

#### **General Characteristics**

- Temperature: from 0 to 50°C (32 to 122° F).
- Material of the gripper: aluminum, PA 6.6 15% GF, brass, stainless steel, neoprene.
- Foam gripping interface material: EPDM.
- Suction cup gripping interface materials:
  - "mini" type interface: silicone 30 Shore.
  - "medium" type interfaces: natural rubber 50 Shore.
  - "maxi" type interfaces: natural rubber 50 Shore or white silicone 35 Shore.

#### **Multi-stage Vacuum Pumps General Characteristics**

- Supply: non-lubricated air, filtered to 5 microns, according to standard ISO 8573-1:2010 [3:4:4]
- Operating pressure: from 2 to 8 bar
- Optimal dynamic pressure:
  - CMSHDE\_NVO (for CVGL\_GON\_ grippers) without control: 5.5 bar.
  - CMSHDE\_\$\_/ CMSHDE\_\$\_\_ with control (for CVGL\_\$/CVGL\_\$\_\_ grippers): 6 bar.
- Pressure connection: G3/8"-F with removable 350 µm filter screen
- Max. vacuum: 80%
- Air suction flow rate: 24.72 to 77.69 SCFM
- Air consumption: 7.77 to 29.66 SCFM
- Noise level: CMSHDE90X50\_K: 59 dBA
   CMSHDE90X100\_K: 62 dBA
- Degree of protection: IP65
- Max. operating frequency: 4 Hz
- Endurance: 50 million cycles
- Materials: PA GF, brass, aluminum, steel, NBR, PU, FKM
- M12 and M8 male connectors (depending on version)

#### Integrated electronics

- 24 V DC power supply (regulated ±10%)
- Inputs/outputs protected against reversed wiring and polarity
- Consumption: 170 mA max. (without load)

Only on models CMSHDE\_\_\_VX\_\_ installed on CVGL  $\_\_\$2$  / V2:

- Vacuum measuring range: 0 to 99%
- Pressure measuring range: 0 to 10 bar
- Vacuum and pressure measurement accuracy: ±1.5% of the range, compensated for temperature
- Input/Output switching mode: PNP or PNP/NPN configurable
- Digital inputs/outputs mode (SIO) / IO-Link

#### DO1 output signal

Only on models CMSHDE VX installed on CVGL S2 / V2:

- Configurable as PNP or NPN
- NO or NC
- Breaking capacity: 330 mA
- DO1: object gripped output (factory setting 40%)

#### **Diagnostics**

Only on models CMSHDE\_\_\_VX\_\_ installed on CVGL \_\_\$2 / V2:

- Instantaneous vacuum level (unit transmitted over IO-Link: mbar)
- Available information: Object gripped, object lost
- Cycle counters (vacuum, blow-off, object gripped, object lost, etc.)
- Supply pressure monitoring

- Supply voltage monitoring
- Product part number and serial number
- Software version

#### Indicator

Only on models CMSHDE\_\_VOC15P\_\_ installed on CVGL \_\_\$1 / V1:

- Status LED for control functions:
  - Green LED: vacuum control
  - Orange LED: blow-off control

#### Information displayed on HMI (VI option)

- LED gripping status indicator on front panel (Green: object gripped, Red: object lost)
- 1.54" high-visibility color LCD display:
  - Displays vacuum level with bar graph and thresholds
  - Warns when service life has been exceeded (> 50 million cycles)
  - Explicit fault messages
  - "Suction cup" icon indicating the status of control functions:
    - Green suction cup: vacuum control
    - Orange suction cup: blow-off control
    - Red suction cup: simultaneous vacuum and blow-off control
  - Configurable display orientation: 0 90 180 270°

#### Parameter settings available with the HMI or IO-Link

Only on models CMSHDE\_\_\_VX\_\_ installed on CVGL \_\_\$2 / V2:

- Choice of blow-off type (CVGL\_\$2 only):
  - Controlled
  - Automatic timed, adjustable from 50 to 9999 ms
- Object gripped (L1) control thresholds
- Whenever required by the application, specific threshold and hysteresis settings that are different from the initial factory settings can be defined: L1 = 40%, h1 = 10%

#### + Additional settings available with the HMI

(performed with 4-key membrane keyboard):

- Choice of language: EN, FR, DE, IT, or ES
- Choice of vacuum measurement unit (kPa, %, mbar, inHg)
- Choice of pressure measurement unit (MPa, bar, psi)
- Monostable electrical manual controls

#### Communication

#### 10-Link

- Revision: 1.1
- Transmission rate: COM3 230.4 kbit/s
- Min. cycle time: 1 ms
- SIO mode: Yes
- Process Data Input (PDI): 6 bytes
- Process Data Output (PDO): 1 byte
- 10 device description file (IODD) available for download

#### NFC

- COVAL VACUUM MANAGER Mobile app available:
  - Android, version 8.1 and higher
  - iOS, version 13 and higher





#### A TECHNOLOGICAL PARTNER ON A GLOBAL SCALE

Located in the southeast region of France, COVAL conceives, manufactures and globally distributes high performance, advanced vacuum automation components and systems for industrial applications in all branches.

COVAL is an ISO 9001: V2015 certified company which offers innovative solutions integrating reliable and optimized components with intelligent functionalities. The focus is to provide the most personalized and economic solution to a given application while assuring a significant improvement in the productivity and the safety for the vacuum users around the world.

COVAL has an ambition for technical excellence and innovation. As a specialist in vacuum automation, COVAL is reputed for offering reliable, personalized, cost effective and productive solutions.

The references of COVAL can be found in several industrial sectors (Packaging, Automotive Industry, Plastic, Graphic, Aeronautic...) where vacuum handling is important for high efficiency and productivity.

COVAL markets its products and services all over Europe, in the United States and South America through its subsidiaries and authorized distribution network. COVAL strives to provide customer driven solutions and gives the best possible treatment to satisfy all its clients.

For all enquiries from Australia, Africa and Asia kindly contact COVAL head office in France.













Distributed by:



certified quality management system COVAL VACUUM TECHNOLOGY INC. 901 Jones Franklin Road Suite 100 Raleigh, NC 27606

Phone : (919) 233-4855 Fax : (919) 233-4854

www.coval-inc.com